

2022-23 Second Interim Report



GOAL PRIORITY: Organizational Efficiency & Effectiveness

March 14, 2023

Board Goal

Organizational Efficiency & Effectiveness

SAUSD will design, develop, and deliver systems which improve efficiency and implement solutions with a high level of professionalism, in order to support the District's Educational Programs.

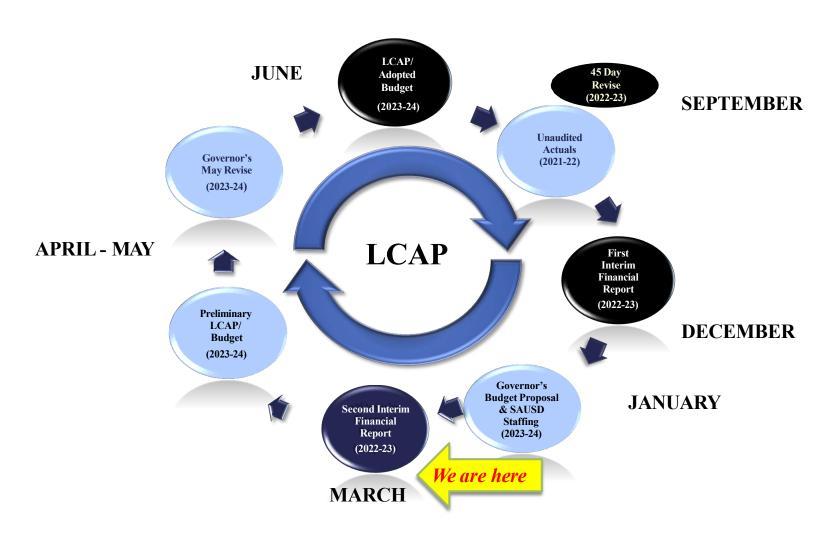
Agenda

- Budget Reporting Cycle
- Our Financial Position
 - -General Fund
 - -Multiyear Projections
 - -Other District Funds Report
- Summary Comments/ Q & A

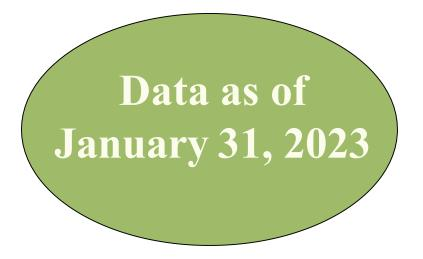
Second Interim Action

- Education Code 42131 requires the Interim Report and Certification of Financial Condition approved by the Governing Board of the School District.
- Staff recommends "Positive Certification," which certifies that based upon the current projections, Santa Ana Unified School District will meet its financial obligations for the current fiscal year and subsequent two fiscal years.

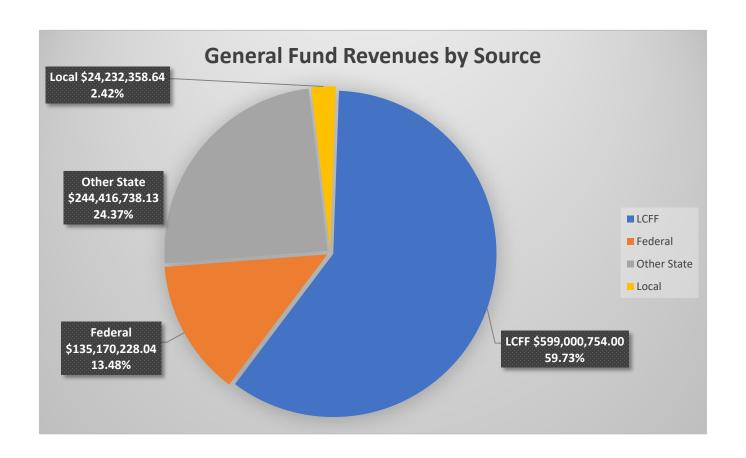
2022-23 SAUSD Budget Reporting Cycle



Revenues



The General Fund



The General Fund

<u>Unrestricted/ Restricted Revenue Summary</u>

Revenues	Approved Budget (FI)	Projected Budget (SI)	Change
LCFF	\$585,018,818	\$599,000,754	\$13,981,936
Federal	\$157,114,803	\$135,170,228	(\$21,944,575)
Other State	\$259,752,366	\$244,416,738	(\$15,335,628)
Local	\$17,401,405	\$24,232,359	\$6,830,954
Totals:	\$1,019,287,392	\$1,002,820,079	(\$16,467,313)

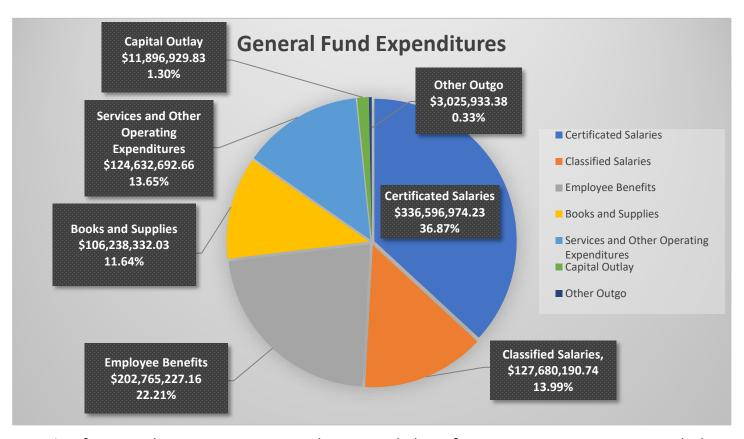
General Fund Revenue

- \$14.0M Increase in LCFF revenue
 - One-time 2021-22 Average Daily Attendance (ADA)
 Loss Mitigation Adjustment
 - Increase in Unduplicated Pupil Count from 83.30% to 84.45%
- \$21.9M Decrease in Federal revenue
 - ESSER Fund Projects moved to 2023/24 (Revenue is recognized when spent)
- \$15.3M Decrease in Other State Revenue
 - Arts and Music Block Grant funding moved to 2023/24
- \$6.3M Increase in Local Revenue
 - Projected increase in interest income

Expenditures

Data as of January 31, 2023

General Fund Expenditures



73.07% of Expenditures represent salaries and benefits. Operating Services include: instructional and non-instructional licenses, consulting agreements, insurance, utilities, rentals and repairs, legal fees, internet and WIFI, other operating services, etc.

General Fund Expenditure Summary

District funds are allocated to support services for students. The following chart illustrates the District's General Fund budget variance as of January 31, 2023.

Expenditures	Approved Budget (FI)	Projected Budget (SI)	Change
1000 Certificated Salaries	\$351,117,954	\$336,596,974	(\$14,520,980)
2000 Classified Salaries	132,676,024	127,680,191	(4,995,834)
3000 Employee Benefits	206,211,813	202,765,227	(3,446,586)
4000 Books and Supplies	101,610,050	106,238,332	4,628,282
5000 Contracts & Services	122,285,694	124,632,693	2,346,998
6000 Capital Outlay	29,202,127	11,896,930	(17,305,197)
7100/ 7200 Other Outgo	4,547,598	4,547,598	0
7300 Dir Support/ Ind Costs	(2,696,115)	(1,521,665)	1,174,451
Totals:	\$944,955,145	\$912,836,280	(\$32,118,865)

2022-23 SAUSD Second Interim Financial Report General Fund Expenditures

- \$23M Decrease in Salaries and Benefits is due to budget true-up for vacant positions
- \$4.6M Increase in Books and Supplies
 - Instructional Materials and Visual and Performing Arts (VAPA) Equipment
- \$2.3M Increase in Contracts and Services
 - Field Trips (Transportation & Registration Fees)
 - Software Licenses (CISCO, Lexia, and Rosetta Stone)
- \$17.3M Decrease in Capital Outlay
 - Construction projects starting in the summer of 2023

General Fund Contributions

Some programs do not generate revenues that are sufficient to cover all expenses. For these programs, the General Fund must "contribute" unrestricted dollars to maintain the program or service. Year-end contributions for 2022-23 at Second Interim reporting are projected to be:

Resource Description		General Fund Projected Contribution	
Special Education	\$	86,088,734	
Ongoing and Major Maintenance Account		24,160,262	
TIPS (Teaching Induction and Professional Support)		209,550	
Donations-Hall of Fame Wall		2,500	
General Fund Projected Contribution Total:	\$	110,461,046	

General Fund

Beginning Fund Balance as of July 1, 2022:	\$272,061,499		
+ Revenues & Trans in:	\$1,002,820,079		
- Expenditures & Trans Out:	(\$921,598,282)		
Net Surplus/(Deficit)	\$81,221,796		
Projected Ending Fund Balance as of June 30, 2023	\$353,283,295		
Components	Projected		
Revolving Cash	\$190,000		
Stores	\$1,000,000		
Prepaid Expenditures	\$0		
Restricted Ending Balances	<mark>\$127,651,066</mark>		
Stabilization Arrangements	\$0		
Required Reserve for Economic Uncertainties	\$18,431,966		
Subtotal:	\$147,273,031		
Other Commitments	\$117,390,147		
Other Assigned	\$88,620,117		
Total Components:	\$353,283,295		

General Fund Ending Balance

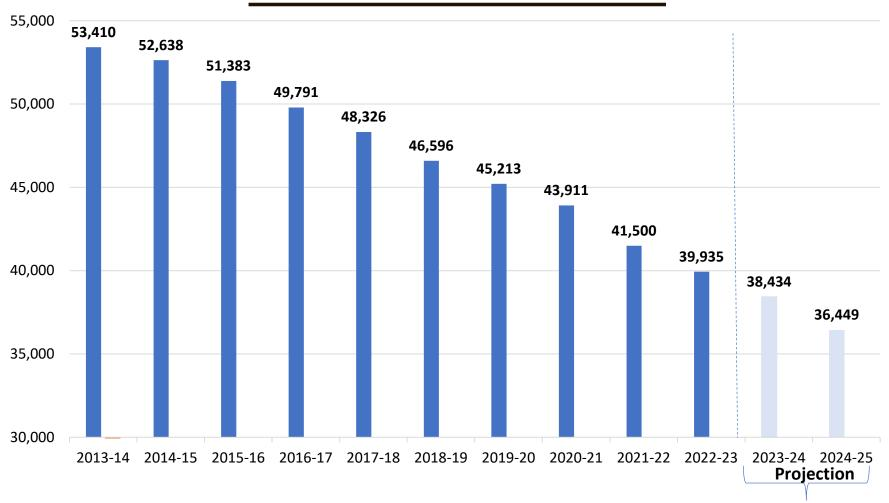
Commitments			
General Fund Mitigation for Declining Enrollment	\$105,390,147		
Pending Claim Liability	\$12,000,000		
Total Commitments	\$117,390,147		
Assignments			
Godinez Joint Use	\$65,901		
Public Agency Retirement Services (PARS) SRP 2021	\$12,461,485		
Walker/Roosevelt Joint Use	\$300,000		
SPED Early Intervention Preschool Grant	\$1,997,704		
E-Rate Category 2	\$10,706,020		
Instructional Materials	\$6,980,059		
Technology Refresh	\$2,364,893		
SPED Out-of-State Transportation Liability	\$2,000,000		
Fiscal Stabilization	\$47,441,035		
Fair Value of Investments	\$4,303,020		
Total Assigned:	\$88,620,117		

Other Funds & Multi-Year Projection

All Other Funds Expenditures Report (in Millions)

Fund	Fund Description	First Interim Projected Expenditures	Second Interim Projected Expenditures	Change
80	Student Activity Special Revenue Fund	\$0.00	\$1.03	\$1.03
09	Charter Schools Special Revenue Fund	\$6.93	\$7.09	\$0.15
12	Child Development Fund	\$17.89	\$17.89	(\$0.00)
13	Cafeteria Fund	\$48.16	\$46.84	(\$1.31)
14	Deferred Maintenance Fund	\$3.43	\$4.08	\$0.64
17	Special Reserve for Other Than Capital Outlay Projects	\$0.00	\$0.00	\$0.00
20	Special Reserve for Postemployment Benefits	\$0.00	\$0.00	\$0.00
21	Building Fund	\$35.12	\$72.49	\$37.38
25	Capital Facilities Fund	\$3.01	\$4.43	\$1.42
35	County School Facilities Fund	\$9.64	\$11.30	\$1.66
40	Special Reserve Fund for Capital Outlay	\$3.95	\$2.46	(\$1.49)
49	Capital Project Fund for Blended Component Units	\$0.00	\$0.00	\$0.00
51	Bond Interest & Redemption Fund	\$21.06	\$21.06	\$0.00
56	Debt Service Fund	\$7.79	\$7.79	\$0.00
67	Self-Insurance Fund	\$21.02	\$20.82	(\$0.20)
71	Retiree Benefit Fund	\$0.00	\$0.00	\$0.00
	Total:	\$178.01	\$217.29	\$39.28

SAUSD Student Enrollment



General Fund Balance Multi-Year Projection

Fund Component	2022-23 (SI)	2023-24	<u>2024-25</u>
Revenues	\$1,002,820,079	\$834,794,506	\$790,957,404
Expenditures & Transfers	921,598,282	875,208,393	804,492,896
Inc./(Dec.) in Fund Balance	81,221,796	(40,413,886)	(13,535,492)
Beginning Fund Balance	272,061,499	353,283,295	312,869,409
Ending Fund Balance	\$353,283,295	\$312,869,409	\$299,333,917
Ending Fund Balance:			
Nonspendable	1,190,000	1,190,000	1,190,000
Restricted	<mark>127,651,066</mark>	<mark>86,387,896</mark>	<mark>72,487,933</mark>
Res. Econ. Uncertainty (2%)	18,431,966	17,504,168	16,089,858
Committed	117,390,147	117,390,147	117,390,147
Assigned	88,620,117	90,397,198	92,175,979

Staff Recommendation

It is recommended that the Board approve the District's Second Interim Financial Report and File a Positive Certification.

The District certifies that based on the projections, it will meet its financial obligations for the current year and two subsequent fiscal years.

Questions & Discussion

